

Contents

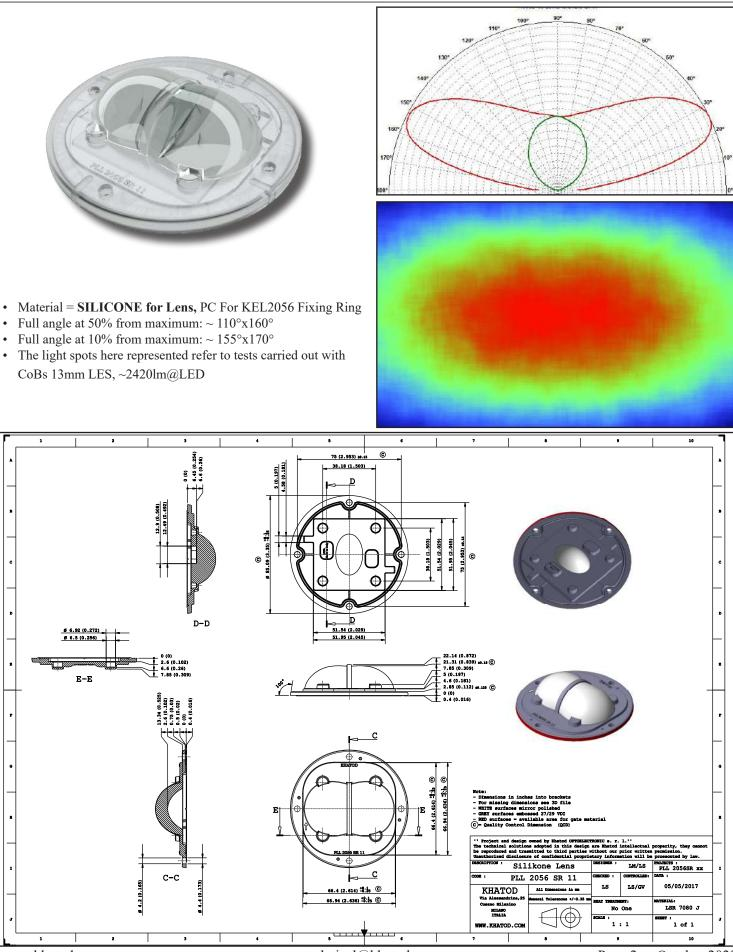
1	DI I 205/CD11		$\mathbf{D}_{\mathbf{a}} = 0$
1	PLL2056SR11	IESNA Type I	Pag. 2
2	PLL2056SR22	IESNA Type II	Pag. 3
3	PLL2056SR33	IESNA Type III	Pag. 4
4	PLL2056SR44	IESNA Type V	Pag. 5
5	PLL2056SR55	IESNA Type V Square	Pag. 6
6	PLL2056SR66	ECE ME3a - IESNA Type II	Pag. 7
7	PLL2056SR77	FWHM 60°	Pag. 8
8	PLL2056SR88	FWHM 90°	Pag. 9
9	PLL2056SR99	FWHM 45°	Pag. 10
10	PLL2056SR00	IESNA Type IV	Pag. 11
11	PLL2087NASR	25° FWHM - NEMA 3	Pag. 12
12	PLL2087UNSR	15° FWHM - NEMA 2	Pag. 13
13	KEL2056	Fixing Ring	Pag. 14
14	Assembly Specifications		Pag. 15
15	Determination of thermal shock resistance degree		Pag. 16
16	IK Tests		Pag. 17
17	IP X5 Test		Pag. 18
18	Materials / Use and Maintenance / Disclaimer		Pag. 19

Note:

SIO3 Junior Lens series works with COB LEDs having 9mm to 23mm LES. As to our tests, the performance target is accomplished by using COB LEDs having 13 mm LES.



PLL2056SR11 - IESNA Type I



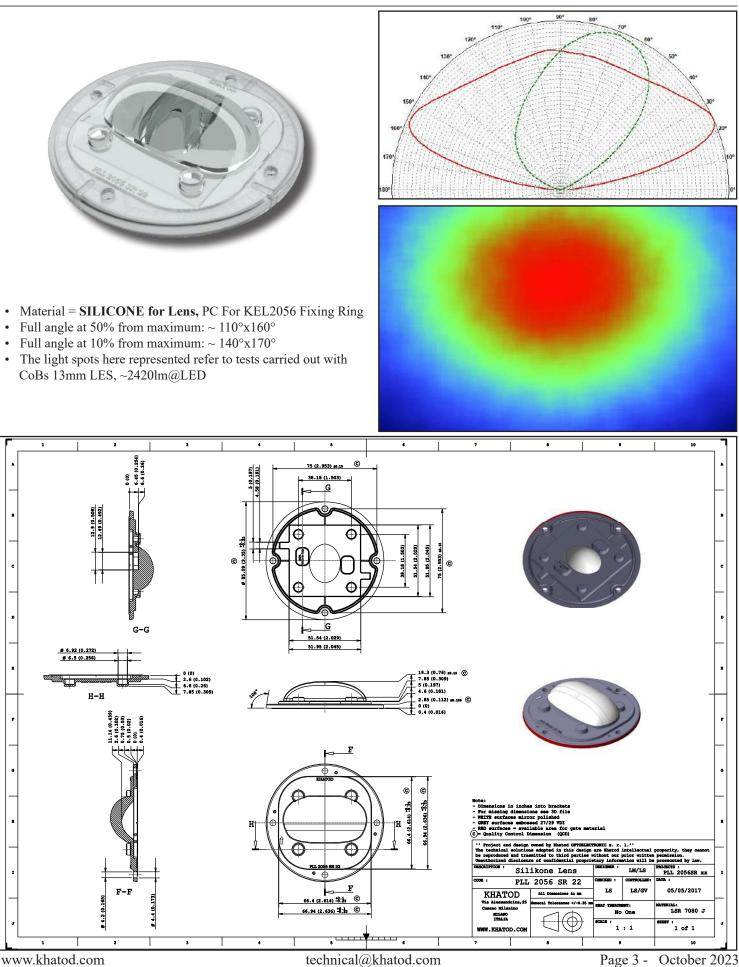
www.khatod.com

technical@khatod.com

Page 2 - October 2023

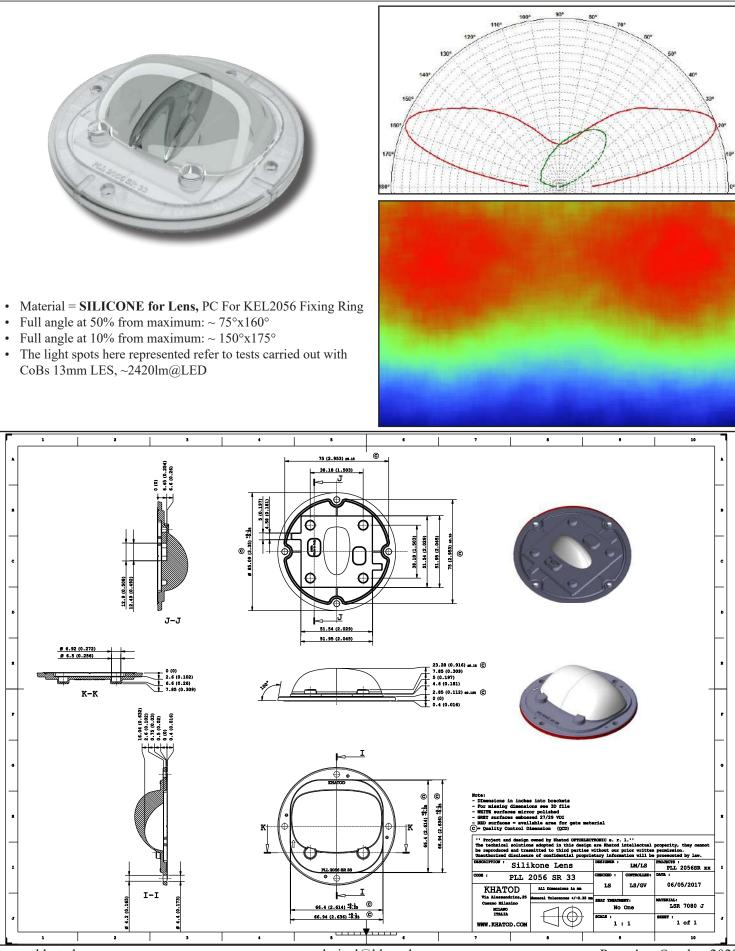


PLL2056SR22 - IESNA Type II





PLL2056SR33 - IESNA Type III



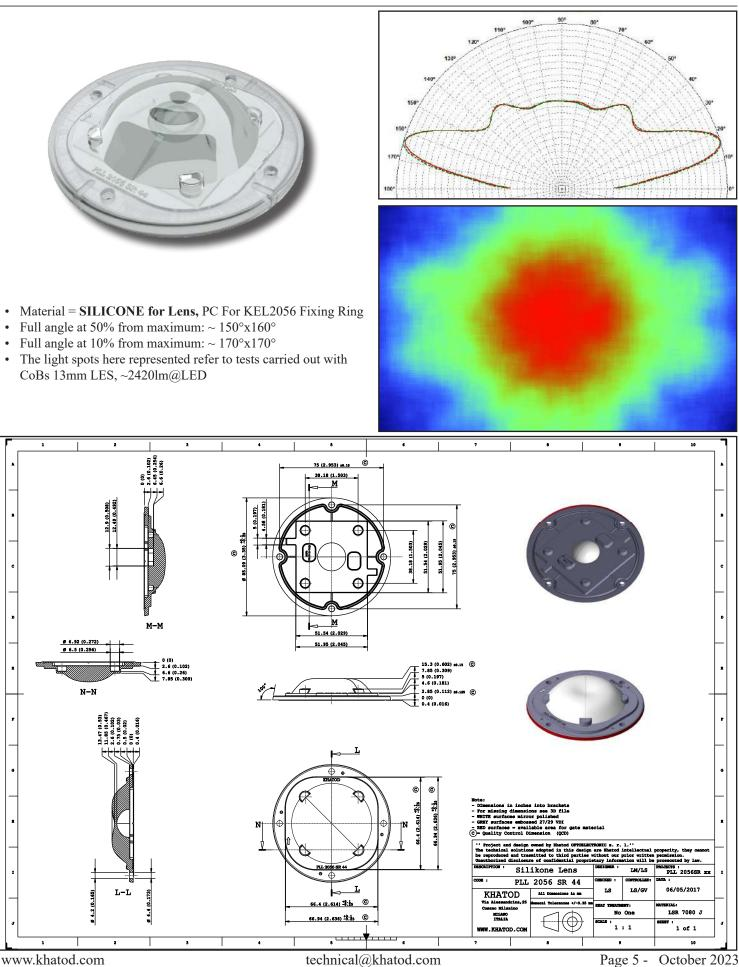
www.khatod.com

technical@khatod.com

Page 4 - October 2023

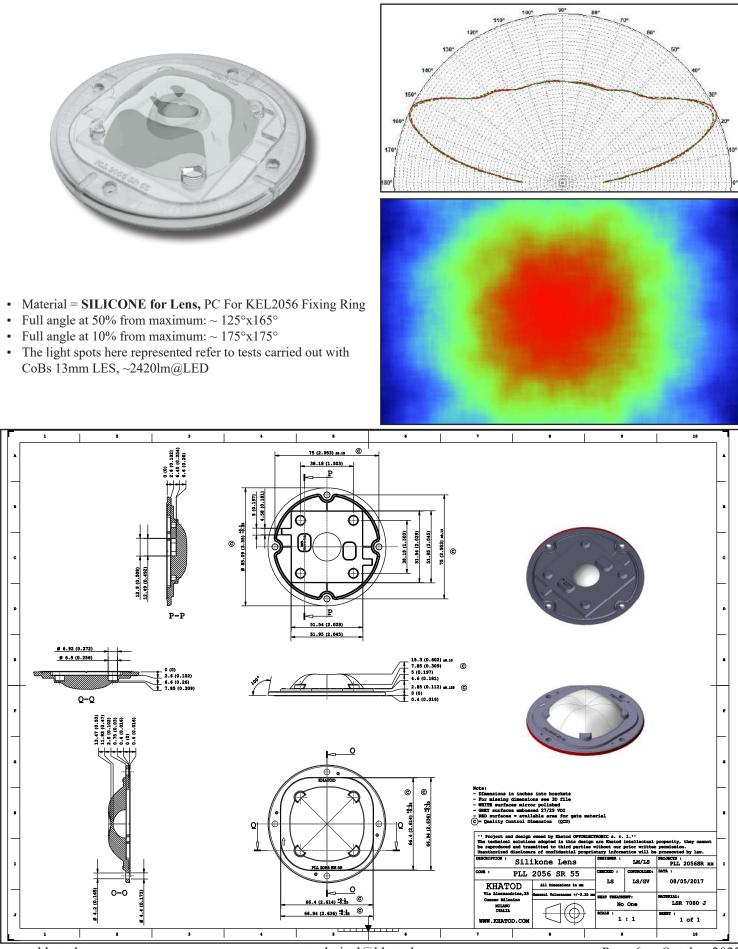


PLL2056SR44 - IESNA Type V





PLL2056SR55 - IESNA Type V Square



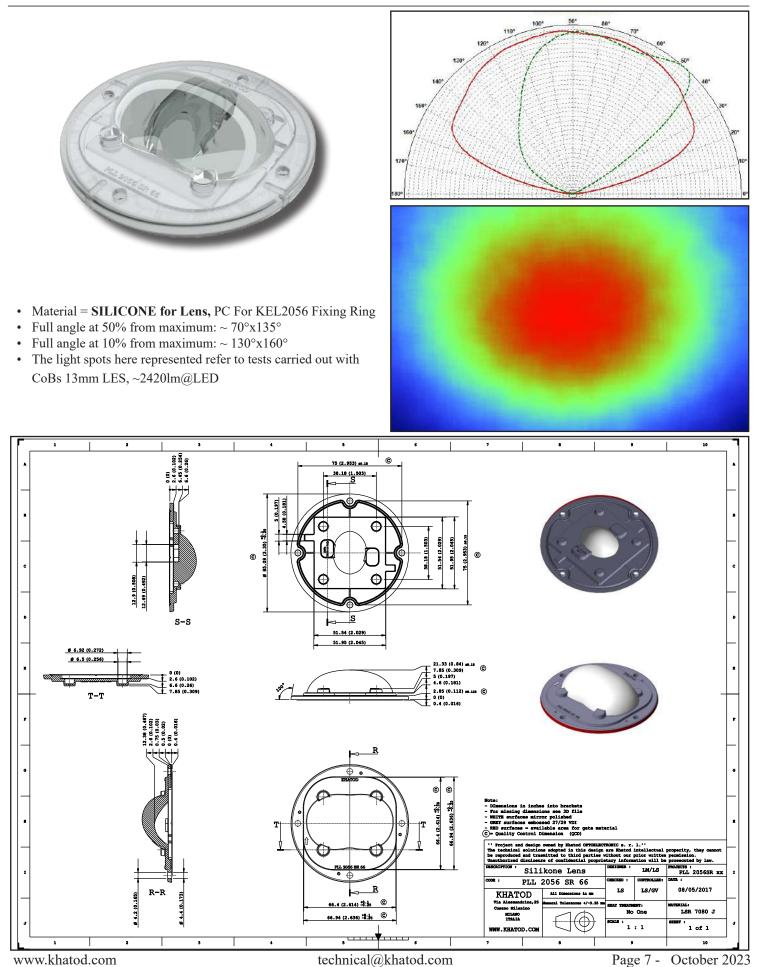
www.khatod.com

technical@khatod.com

Page 6 - October 2023

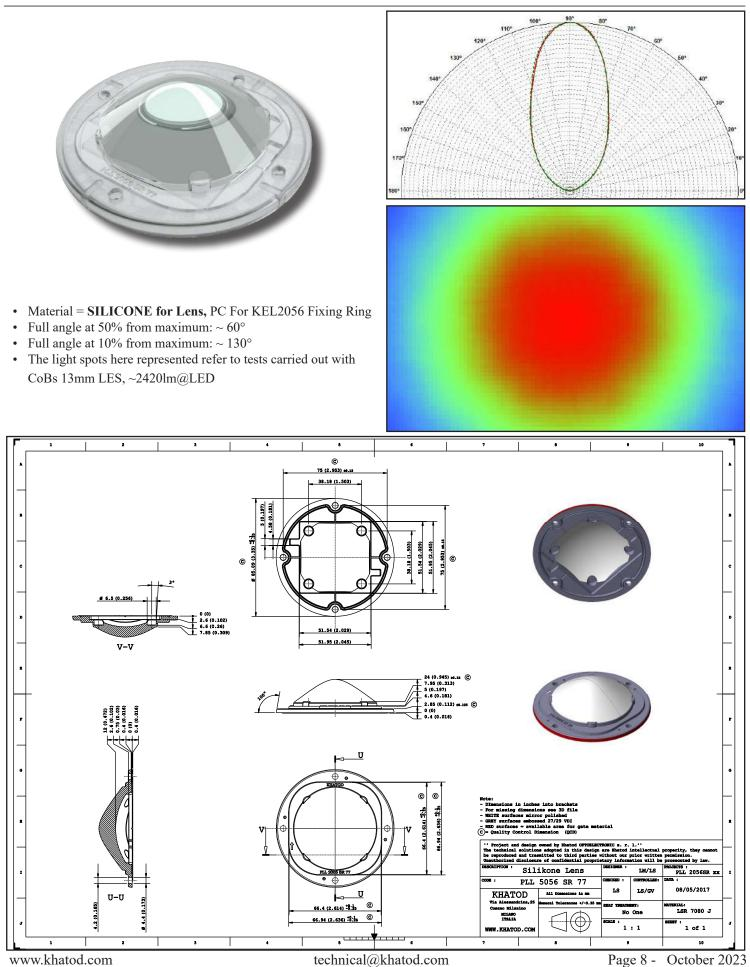


PLL2056SR66 - ECE ME3a - IESNA Type II



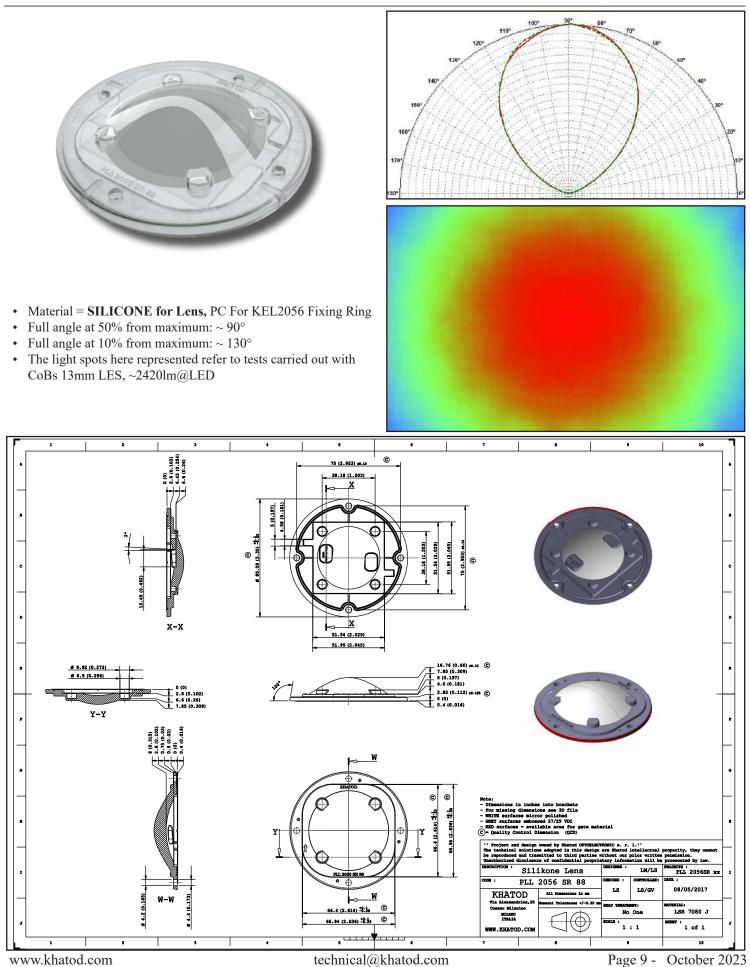


PLL2056SR77 - 60° FWHM



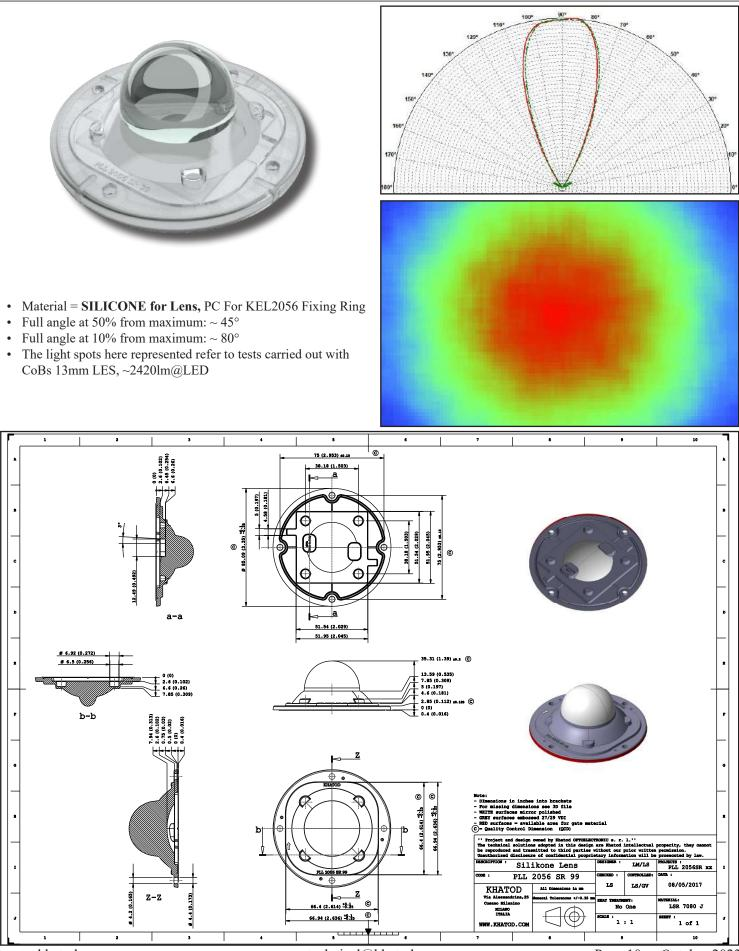


PLL2056SR88 - 90° FWHM





PLL2056SR99 - 45° FWHM



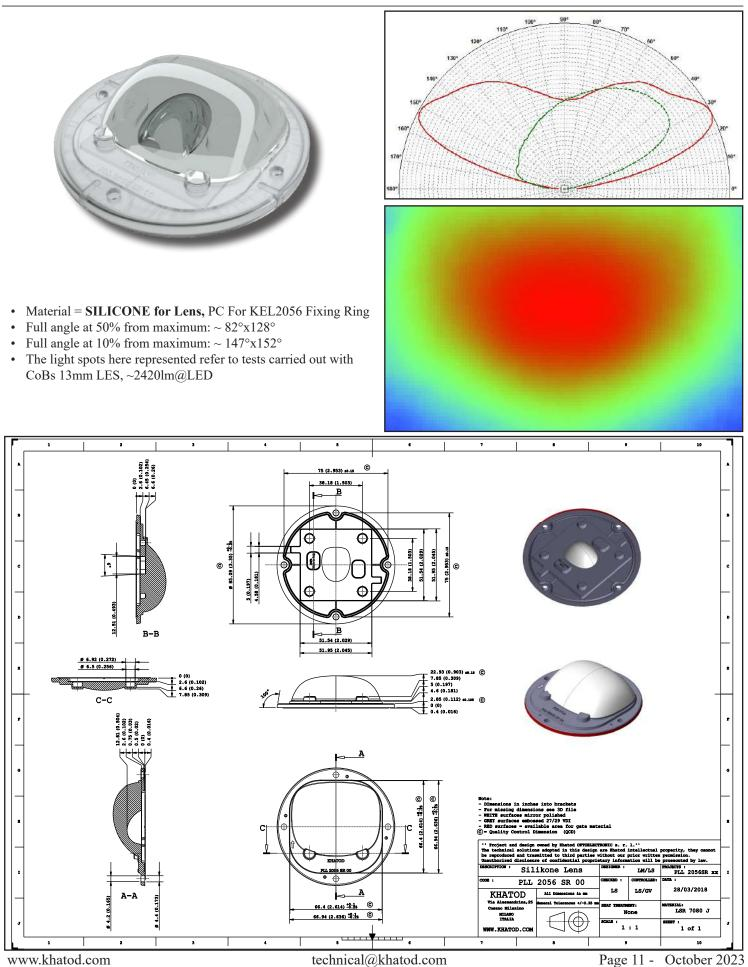
www.khatod.com

technical@khatod.com

Page 10 - October 2023

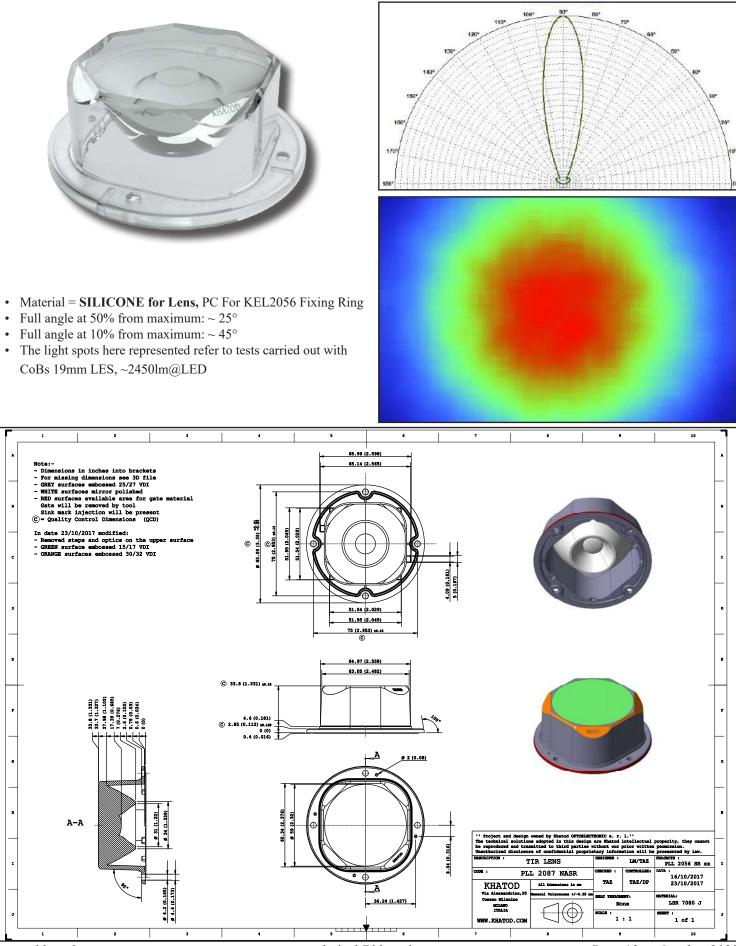


PLL2056SR00 - IESNA Type IV





PLL2087NASR - 25° FWHM



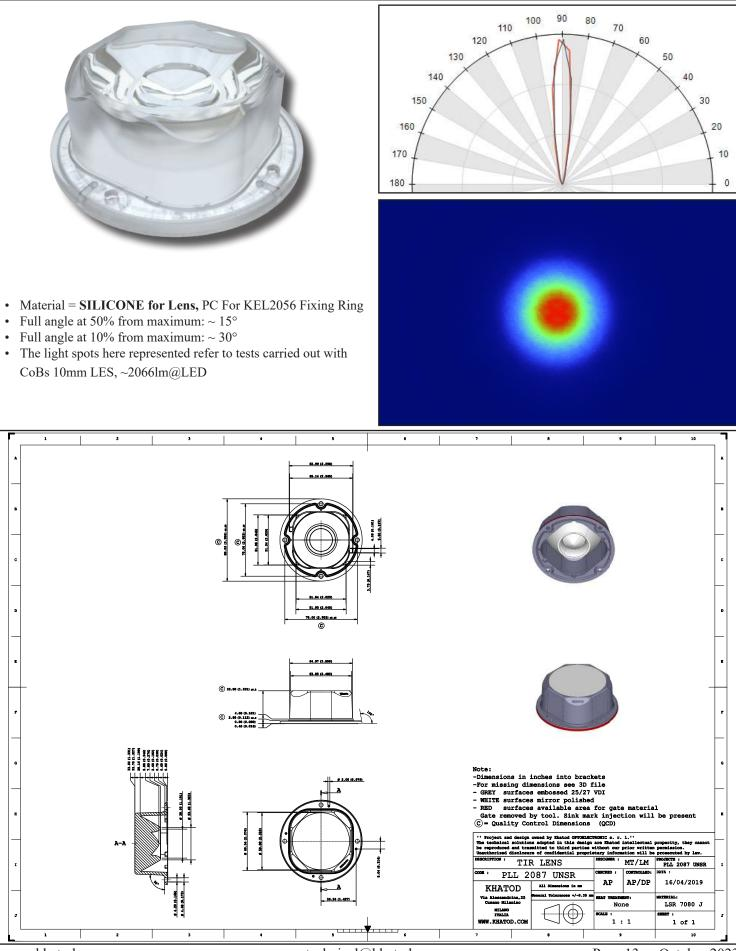
www.khatod.com

technical@khatod.com

Page 12 - October 2023



PLL2087UNSR - 15° FWHM



www.khatod.com

technical@khatod.com

Page 13 - October 2023



KEL2056 - Fixing Ring





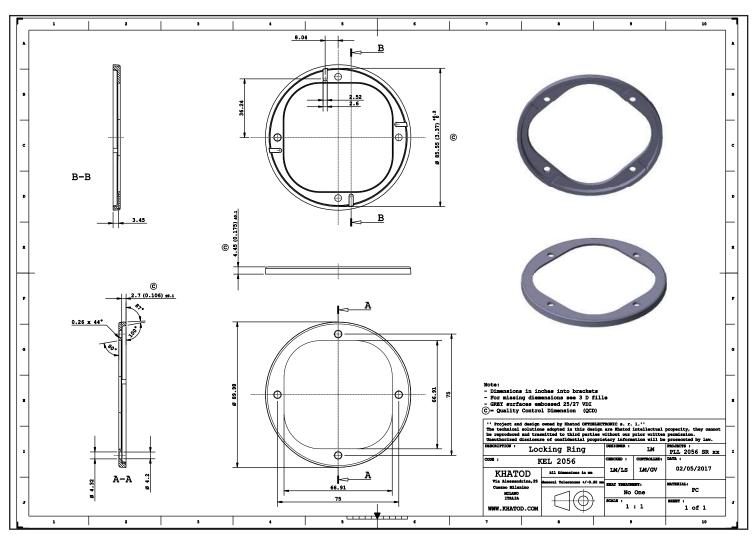


KEL2056ALU - ALUMINIUM On Request

KEL2056 - PC CLEAR STANDARD

KEL2056/01 - PC BLACK On Request

KEL2056 Drawing

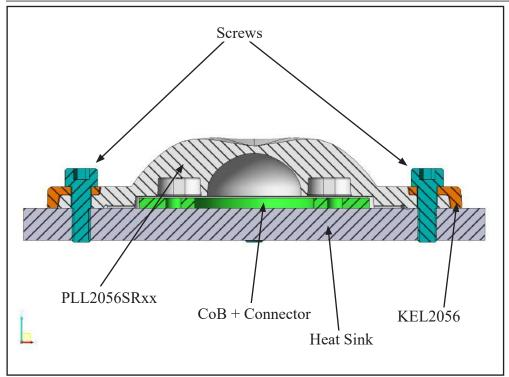


www.khatod.com

Page 14 - October 2023



Assembly Specifications



Assembly

- Use TCEI M3/M4 screws
- Use Press Fit
- Maximum recommended tightening torque: 0.5/0.6 Nm

Using Connectors



BENDER + WIRTH GMBH CO. Seite / page 1 of 5

Rev. 07 - 03/2018



Determination of thermal shock resistance degree

Note

The present document is an internal document showing the tests carried out by Khatod in its laboratory. The tests, photos and videos presented in this document are made available for demonstration purposes only. Khatod, with its laboratory, is not a certification body.



Initial Visual Inspection


Before starting with testing, a visual inspection was performed in order to check the integrity of the part under test.

The part resulted physically intact.

Photo: the part in the climatic chamber.



Temperature set in the climatic chamber



Temperature detected on the part by IR thermal camera



Final Visual Inspection

After testing, a final visual inspection was performed. The result was positive. (view photo)

Photo: the part in the climatic chamber after testing.

Based on the testing result, PLL2056SRxx test specimen proved to overcome the thermal stress test up to 120°C, without any physical deterioration of the material.

www.khatod.com



Determination of mechanical impact resistance degree (IK tests)

Note

The present document is an internal document showing the tests carried out by Khatod in its laboratory. The tests, photos and videos presented in this document are made available for demonstration purposes only. Khatod, with its laboratory, is not a certification body.

If customers need IK accredited certifications, they have to apply to the appointed Certification Bodies, under their sole care and responsibility.

Initial Visual Inspection

• Before starting with testing, a visual inspection was performed in order to check the integrity of the part under test. The part resulted physically intact.

Tests Execution

Tests were carried out on the part under test according to IK10 (20 Joules) Test parameters are as follows:

- Impact energy: 20 Joules
- Impacting element: 5 Kg
- Distance between impacting element and the part under test: 40 cm
- Number of impacts: 5



1st impact test

2nd TEST



3rd impact test

3rd TEST



Final Visual Inspection

1st TEST

Final Visual Inspection: After testing, a final visual inspection was performed. The result was positive. (view photo)

2nd impact test



IP X5 Test

Note

The present document is an internal document showing the tests carried out by Khatod in its laboratory. The tests, photos and videos presented in this document are made available for demonstration purposes only. Khatod, with its laboratory, is not a certification body.

If customers need IP accredited certifications, they have to apply to the appointed Certification Bodies, under their sole care and responsibility.


Data and Analysis

The sample has been subjected to the water-penetration resistance test as follows:

• Assembly of the components to test :

A moisture indicator paper sheet has been interposed between the lens and the clamping base

- Positioning of the assembled sample under the device of watering with nozzle Ø 6.3 millimeters
- Water flow: 12.5 $1/\min \pm 5\%$
- Water pressure: 30 kPa @ distance of 3m
- Duration of water spraying test on the wrap surface per m² : 1 min
- Minimum duration of the test: 3 min
- Distance between the nozzle and the wrap surface: 2.5 Meters



assembly




Testing under water jet



Testing under water jet

Conclusion



www.khatod.com

As shown in the photo, the test paper sheet is completely dry after disassembling the system.

Based on the water penetration resistance test, PLL2056SRxx proved to be fit for purpose.

The product has passed the Khatod test.

The test paper sheet is dry

technical@khatod.com



Materials

Material	Тор
SILICONE for Lens	-40°150°C
PC for KEL2056 Fixing Ring	-40°120°C

Notes:

Intensity (I) and illuminance (E) data are normalized by 1000 lm The optical values shown are the result of optical simulations carried out with ASAP and ZEMAX software systems. The optical simulations are carried out on the basis of the typical values provided in the LED manufacturers' official datasheets. The photometric analysis has been carried out on physical samples. On request, by supplying your PCB, we can provide the measurement photometric file.

Use and Maintenance

- DO NOT HANDLE OR INSTALL LENSES WITHOUT WEARING GLOVES, SKIN OILS MAY DAMAGE LENS OR LIGHT TRANSMISSION;
- CLEAN LENSES WITH MILD SOAP AND WATER AND A SOFT CLOTH;
- DO NOT USE ANY COMMERCIAL CLEANING SOLVENTS ON LENSES.

Disclaimer

Please note that flow lines and weld lines on the external surfaces of the lenses are acceptable if the optical performance of the lens is within the specifications.

Should you require further information, please contact Khatod for advice. All lens testing must be subject to identical conditions as Khatod test condition. Khatod Optoelectronic, Milan, Italy, manufactures lenses for LEDs. Any other use of the lens shall void our liability and warranty. The lenses are an inert component to be used in the manufacture of various products. Our warranty and liability are limited only to the manufacture of the lens. You may not modify, copy, distribute reproduce, license or alter the lens and related materials of Khatod. Khatod does not warrant against damages or defects arising out of the use or misuse of the products; against defects or damage arising from improper installation, or against defects in the product or in its components. No warranty of any kind, expressed or implied, is made regarding the safety of the products. The entire risk as to the quality or performance of the product is with the buyer. In no event shall Khatod be liable for any direct, indirect, punitive, incidental, special, consequential damages, or any damages whatsoever arising out of or connected with the use or misuse of the product. Khatod shall not have any obligation with respect to the product or any part thereof, whether based on contract, tort, strict liability or otherwise. Buyer assumes all risks and liability from use of the product. The laws of Milan, Italy govern this product warranty and liability and you hereby consent to the exclusive jurisdiction and venue of courts in Milan, Italy in all disputes arising out of or relating to the use of this product. Production, marketing, distribution, sale of these products as well as their possible modifications and variations are only exclusive right of Khatod Optoelectronic. No company can perform any of these actions without written permission released by Khatod Optoelectronic. The information contained in this document is proprietary of Khatod Optoelectronic and may change without notice. **REPRODUCTION PROHIBITED.**