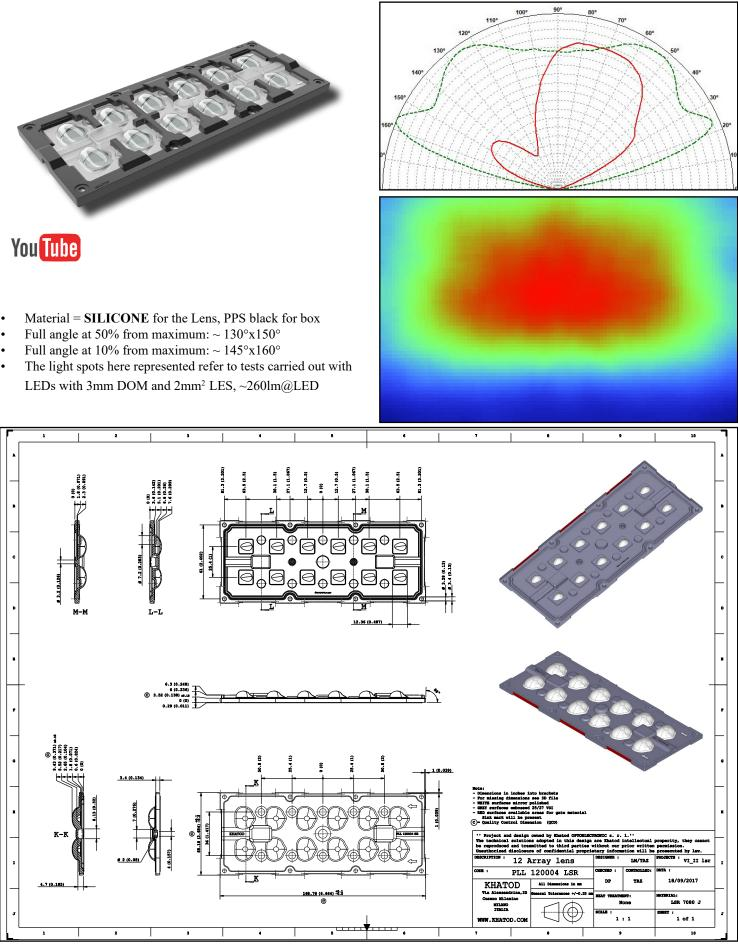


PLL120004SR - IESNA Type III - ME3a



www.khatod.com

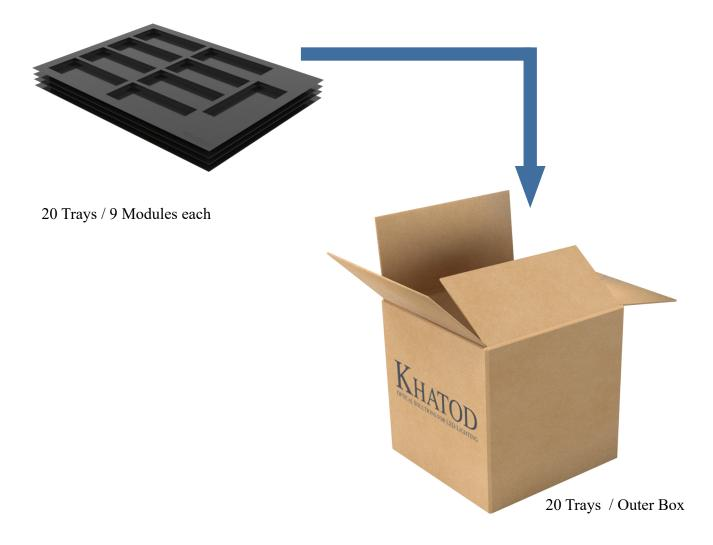
technical@khatod.com

Page 4 - October 2018_rev_November 2019



Packaging

| Item | Quantity | Total Parts | Size (L*W*H) | G.W. |
|-----------|------------------------|--------------------|--------------|---------|
| Tray | 9 pcs per Tray | 9 pcs | 50*32 cm | 0.52 Kg |
| Outer Box | 20 Trays per Outer Box | 180 pcs | 50*32*38 cm | 10.5 Kg |





Determination of thermal shock resistance degree

LEDs ON @ 1A - Temperature set in the climatic chamber 40°C



Initial Visual Inspection

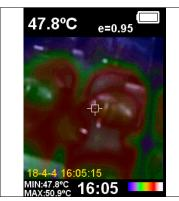
Before starting with testing, a visual inspection was performed in order to check the integrity of the part under test.

The part resulted physically intact.

Photo: the part in the climatic chamber.



Temperature set in the climatic chamber



Temperature detected on the part by IR thermal camera



Final Visual Inspection After testing, a final visual inspection was performed. The result was positive. (view photo)

Photo: the part in the climatic chamber after testing.

The PLL12xxxSR test specimen, with 1A LEDs on, proved to overcome the thermal stress test up to 40°C, that is the temperature set in the climatic chamber.

Based on the testing results, no physical deterioration of the material occurred.

www.khatod.com

technical@khatod.com



Determination of mechanical impact resistance degree (IK tests)

Note

The present document is an internal document showing the tests carried out by Khatod in its laboratory. The tests, photos and videos presented in this document are made available for demonstration purposes only. Khatod, with its laboratory, is not a certification body.

If customers need IK accredited certifications, they have to apply to the appointed Certification Bodies, under their sole care and responsibility.

Initial Visual Inspection

• Before starting with testing, a visual inspection was performed in order to check the integrity of the part under test. The part resulted physically intact.

Tests Execution

Tests were carried out on the part under test according to IK10 (20 Joule) Test parameters are as follows:


- Impact energy: 20 Joule
- Impacting element: 5000 grams
- Distance between impacting element and the part under test: 40 cm
- Number of impacts: 5



1st impact test



3rd impact test



1stTEST

2nd TEST

Final Visual Inspection: After testing, a final visual inspection was performed. The result was positive. (view photo)

2nd impact test



IP X5 Test

Note

The present document is an internal document showing the tests carried out by Khatod in its laboratory. The tests, photos and videos presented in this document are made available for demonstration purposes only. Khatod, with its laboratory, is not a certification body.

If customers need IP accredited certifications, they have to apply to the appointed Certification Bodies, under their sole care and responsibility.

Data and Analysis

The sample has been subjected to the water-penetration resistance test as follows:

• Assembly of the components to test :

A moisture indicator paper sheet has been interposed between the lens and the clamping base

- Positioning of the assembled sample under the device of watering with nozzle Ø 6.3 millimeters
- Water flow: 12.5 $1/\min \pm 5\%$
- Water pressure: 30 kPa @ distance of 3m
- Duration of water spraying test on the wrap surface per m² : 1 min
- Minimum duration of the test: 3 min
- Distance between the nozzle and the wrap surface: 2.5 Meters



Testing under water jet



Testing under water jet

Conclusion



The test paper sheet is dry www.khatod.com

As shown in the photo, the test paper sheet is completely dry after disassembling the system.

The product has passed the Khatod test.



Materials

| Material | Тор | |
|-------------------|-----------|--|
| SILICONE for Lens | -40°130°C | |
| PPS for Box KEL12 | -40°130°C | |

Notes:

Intensity (I) and illuminance (E) data are normalized by 1000 lm The optical values shown are the result of optical simulations carried out with ASAP and ZEMAX software systems. The optical simulations are carried out on the basis of the typical values provided in the LED manufacturers' official datasheets. The photometric analysis has been carried out on physical samples. On request, by supplying your PCB, we can provide the measurement photometric file.

Use and Maintenance

- DO NOT HANDLE OR INSTALL LENSES WITHOUT WEARING GLOVES, SKIN OILS MAY DAMAGE LENS OR LIGHT TRANSMISSION;
- CLEAN LENSES WITH MILD SOAP AND WATER AND A SOFT CLOTH;
- DO NOT USE ANY COMMERCIAL CLEANING SOLVENTS ON LENSES.

Disclaimer

Please note that flow lines and weld lines on the external surfaces of the lenses are acceptable if the optical performance of the lens is within the specifications.

Should you require further information, please contact Khatod for advice. All lens testing must be subject to identical conditions as Khatod test condition. Khatod Optoelectronic, Milan, Italy, manufactures lenses for LEDs. Any other use of the lens shall void our liability and warranty. The lenses are an inert component to be used in the manufacture of various products. Our warranty and liability are limited only to the manufacture of the lens. You may not modify, copy, distribute reproduce, license or alter the lens and related materials of Khatod. Khatod does not warrant against damages or defects arising out of the use or misuse of the products; against defects or damage arising from improper installation, or against defects in the product or in its components. No warranty of any kind, expressed or implied, is made regarding the safety of the products. The entire risk as to the quality or performance of the product is with the buyer. In no event shall Khatod be liable for any direct, indirect, punitive, incidental, special, consequential damages, or any damages whatsoever arising out of or connected with the use or misuse of the product. Khatod shall not have any obligation with respect to the product or any part thereof, whether based on contract, tort, strict liability or otherwise. Buyer assumes all risks and liability from use of the product. The laws of Milan, Italy govern this product warranty and liability and you hereby consent to the exclusive jurisdiction and venue of courts in Milan, Italy in all disputes arising out of or relating to the use of this product. Production, marketing, distribution, sale of these products as well as their possible modifications and variations are only exclusive right of Khatod Optoelectronic. No company can perform any of these actions without written permission released by Khatod Optoelectronic. The information contained in this document is proprietary of Khatod Optoelectronic and may change without notice. **REPRODUCTION PROHIBITED.**